#### **UNITED STATES** SECURITIES AND EXCHANGE COMMISSION

WASHINGTON, D.C. 20549

	FORM 8-K	
Pursi	CURRENT REPORT nant to Section 13 or 15(d) of the Securities Exchan	nge Act of 1934
	Date of Report (Date of earliest event reported): May 2,	, 2023
	UPWORK INC. (Exact name of Registrant as Specified in Its Charter)	
Delaware	001-38678	 46-4337682
(State or Other Jurisdiction of Incorporation)	(Commission File Number)	(IRS Employer Identification No.)
475 Brannan Street, Suite 430 San Francisco, California (Address of Principal Executive Offices)		94107 (Zip Code)
	Registrant's Telephone Number, Including Area Code: (650) Not Applicable (Former Name or Former Address, if Changed Since Last Report)	
Check the appropriate box below if the Form 8-K filing is into below):	ended to simultaneously satisfy the filing obligation of the registr	rant under any of the following provisions (see General Instructions A
☐ Written communications pursuant to Rule 425 under the	Securities Act (17 CFR 230.425)	
☐ Soliciting material pursuant to Rule 14a-12 under the Ex	change Act (17 CFR 240.14a-12)	
$\square$ Pre-commencement communications pursuant to Rule 1	4d-2(b) under the Exchange Act (17 CFR 240.14d-2(b))	
☐ Pre-commencement communications pursuant to Rule 1	3e-4(c) under the Exchange Act (17 CFR 240.13e-4(c))	
Securities registered pursuant to Section 12(b) of the Act:		
Title of Each Class  Common Stock, \$0.0001 par value per sh	Trading Symbol  UPWK	Name of Each Exchange on Which Registered  The Nasdaq Stock Market LLC
Indicate by check mark whether the registrant is an emerging Exchange Act of 1934 (§240.12b-2 of this chapter).	growth company as defined in Rule 405 of the Securities Act of	1933 (§230.405 of this chapter) or Rule 12b-2 of the Securities
Emerging growth company $\square$		

If an emerging growth company, indicate by check mark if the registrant has elected not to use the extended transition period for complying with any new or revised financial accounting standards provided pursuant to Section 13(a) of the Exchange Act.  $\Box$ 

#### Item 2.02 Results of Operations and Financial Condition.

On May 3, 2023, Upwork Inc., or the Company, will hold a conference call regarding its financial results for the quarter ended March 31, 2023. The Company issued a shareholder letter announcing its financial results for the quarter ended March 31, 2023. The full text of the shareholder letter is attached as Exhibit 99.1 to this report.

The information furnished with this Item 2.02, including Exhibit 99.1, shall not be deemed "filed" for purposes of Section 18 of the Securities Exchange Act of 1934, as amended, or otherwise subject to the liabilities of that section, nor shall it be deemed incorporated by reference into any other filing under the Securities Act of 1933, as amended, except as expressly set forth by specific reference in such a filing.

The Company is making reference to non-GAAP financial information in the shareholder letter and the conference call. A reconciliation of GAAP to non-GAAP results is provided in the shareholder letter attached as Exhibit 99.1 to this report.

The Company uses its Investor Relations website (investors.upwork.com), its blog (upwork.com/blog), its Twitter handle (twitter.com/Upwork), and Hayden Brown's Twitter handle (twitter.com/hydnbrwn) and LinkedIn profile (linkedin.com/in/haydenlbrown), as the case may be, as a means of disseminating or providing notification of, among other things, news or announcements regarding its business or financial performance, investor events, press releases and earnings releases and as a means of disclosing material non-public information and for complying with its disclosure obligations under Regulation FD. The content of the Company's websites and information that the Company may post on or provide to online and social media channels, including those mentioned above, and information that can be accessed through the Company's websites or these online and social media channels are not incorporated by reference into this report or in any other report or document the Company files with the Securities and Exchange Commission, and any references to the Company's websites or these online and social media channels are intended to be inactive textual references only.

#### Item 5.02 Departure of Directors or Certain Officers; Election of Directors; Appointment of Certain Officers; Compensatory Arrangements of Certain Officers.

(b)

On May 3, 2023, the Company announced that Eric Gilpin, the Company's Chief Sales Officer, will depart from the Company and that the Company has reached an agreement regarding Mr. Gilpin's resignation. In order to facilitate a smooth transition of his responsibilities, Mr. Gilpin will remain employed by the Company through June 30, 2023 in the capacity of Sales Advisor.

On May 2, 2023, the Company and Mr. Gilpin entered into an agreement, or the Gilpin Transition Agreement, setting forth the terms of Mr. Gilpin's separation from the Company. Pursuant to the Gilpin Transition Agreement, subject to a release of claims by Mr. Gilpin, Mr. Gilpin will be entitled to certain payments and benefits after his last day of employment, including (i) a lump sum payment equal to six months' base salary and (ii) reimbursement for any insurance premium payments paid by Mr. Gilpin to continue to receive coverage for himself and his covered dependents under the Consolidated Omnibus Budget Reconciliation Act of 1985, as amended, or COBRA, until the earlier of (x) the effective date on which he becomes covered by a substantially equivalent health insurance plan of a subsequent employer, (y) six months following his last date of employment, and (z) the date he is no longer eligible for COBRA benefits. Mr. Gilpin's outstanding equity awards will continue to vest through his last date of employment.

The foregoing description of the Gilpin Transition Agreement is qualified in its entirety by reference to the full text of the Gilpin Transition Agreement, which will be filed as an exhibit to the Company's Quarterly Report on Form 10-Q for the fiscal quarter ending June 30, 2023.

(e)

The information set forth above under 5.02(b) is hereby incorporated by reference into this Item 5.02(e).

#### Item 9.01 Financial Statements and Exhibits.

(d) Exhibits.

Exhibit Number	Description
99.1	Shareholder Letter dated May 3, 2023
104	Cover Page Interactive Data File (embedded within the Inline XBRL document)

#### **SIGNATURES**

Pursuant to the requirements of the Securities Exchange Act of 1934, the registrant has duly caused this report to be signed on its behalf by the undersigned thereunto duly authorized.

UPWORK INC.

Date: May 3, 2023	By:	/s/ Erica Gessert
		Erica Gessert Chief Financial Officer

upwork

# Q1 2023 Shareholder Letter



### Dear Shareholders



We spent the first guarter of 2023 moving swiftly to adapt to new realities, as we saw the economy further impact our customers and our business. We delivered a better-than-expected first quarter, with Gross Services Volume (GSV) exceeding \$1 billion for the fifth straight quarter and first-quarter revenue growth of 14% year-over-year to \$160.9 million. We had GAAP net income of \$17.2 million and adjusted EBITDA of \$(2.9) million in the first quarter. We also surpassed an exciting milestone in the first quarter: \$20 billion in lifetime freelancer earnings on Upwork, which doubled from \$10 billion in only three years. This milestone is a testament to the incredibly diverse, high-value work happening on our platform every day as well as the abundance of highly skilled talent with whom hundreds of thousands of clients build long-term trusted relationships on Upwork. We are building this business to achieve the next milestone of \$40 billion in freelancer earnings and beyond.

At the same time, we saw some unanticipated softness in certain client behavior due to macroeconomic uncertainty, which was most pronounced with our Enterprise customers and large businesses in the self-service Marketplace. This caused us to lower our topline revenue growth expectations and proactively take cost reduction measures to increase our profitability outlook for the remainder of the year and significantly accelerate our progress towards long-term profitability. The opportunity ahead of Upwork continues to be significant, and we are moving aggressively and intentionally to advance both our profitability and growth goals via a three-part framework:

1) Running a Lean and Efficient Organization: We remain unwavering in our commitment to building an efficient, profitable business. Steps we have taken to streamline our operations include a workforce reduction, a pause on our second-half brand media investment, considerable revisions to our hiring plans, and a reduction of vendor-related expenses. We reduced our workforce by 137 roles, or approximately 15% of full-time employees, and have also reduced positions of independent team members. We are also pausing our brand media investment indefinitely and reducing our brand working media spend by more than \$22 million in the second half of 2023, representing a reduction of 94% versus the prior plan for the second half of 2023. Our team has done a phenomenal job increasing our unaided brand awareness, and our brand campaign is resonating with customers. However, in the current macroeconomic environment, we do not have enough visibility into exactly when we will see brand awareness translate into client conversion to continue prioritizing the investment at this time.

In total, the measures announced today are expected to drive over \$80 million of annualized net cost savings, and deliver approximately \$40 million of net cost savings in 2023. Our second-quarter 2023 adjusted EBITDA guidance of \$0 to \$2 million, representing a 0% to 1% adjusted EBITDA margin, includes approximately \$4 million of non-recurring severance-related costs. Excluding these non-recurring severance-related costs, our second-quarter 2023 adjusted EBITDA margin would have been expected to be 3% to 4%. These actions put us on a course to deliver fourth-quarter 2023 adjusted EBITDA margin of approximately 15% while remaining consistent with our ongoing commitment to drive durable growth and invest for strong returns.

Our cost discipline, agility, and focus on cost optionality in our operations will continue under Erica Gessert, who we were thrilled to announce as our new CFO during the first quarter. We will share more about our long-term outlook and targets over the next several quarters as Erica settles into the role. We were also pleased to announce Sunita Solao as our new chief people officer shortly after quarter end and look forward to her leadership of our people team.

2) Optimizing Our Growth Portfolio: Growth continues to be a major priority, and we are focused on two main areas right now. Over the last few years, we bolstered our product lineup considerably with key enhancements and expansions, including integral improvements to our Enterprise Suite, the addition of new products like Project Catalog Consultations, and our recently announced end-to-end solution to support full-time hiring. As the category leader in our space, we know that our opportunity to offer customers a singular destination capable of serving the full breadth of their hiring and work needs is critical for client spend, lifetime value, and retention. Now that we have such a robust product lineup, we are in a strong position to drive further adoption of our product portfolio and deliver even more delightful experiences to customers. This means we are going deeper rather than broader with our R&D, narrowing the scope and focus of the projects on which our team will work.

Another main focus area for us continues to be generative Al. We are establishing Upwork as the preeminent option for finding and hiring specialized skilled talent for the full range of generative Al-related work. We have identified and are pursuing multiple dimensions of this opportunity for talent, clients, and our own teams, through our product development, unique research, and partnerships. Both supply and demand for work and talent related to generative Al tools and technology implementations continue to climb: The average weekly number of search gueries related to generative AI in the first quarter increased over 1000% compared to the fourth quarter of 2022, and the average number of weekly job posts related to generative Al increased more than 600% over the same time period. To serve this explosive demand, we have continued updating our Talent Marketplace to reflect exciting new skills and roles like prompt engineers and added new Project Catalog categories of work, bringing the total number of categories on Upwork to over 125.

Our own development teams have been innovating and testing new interfaces and experiences made possible for our customers by generative AI technology and large language models. We are testing generative AI-powered solutions for transforming core customer experiences like getting started, posting jobs, receiving support, and having questions answered. We are working around the clock to bring the benefits of these new technologies to talent on Upwork in every category we serve. Generative AI's emergence in the mainstream has us excited—we know that it is going to be a force-multiplying tool for talent and a cost-saving advantage for clients—and we are committed to fully exploring and harnessing its power and efficiency.

3) Tuning Our Sales Approach to Where We Win in this Macroenvironment: In the fourth quarter of 2022, trends in Enterprise suggested we could achieve our quarter-over-quarter growth goals in Land productivity and Expand client spend for 2023. These indicators included expected strength or stability in key metrics like sales cycle length, new deal close rates, client retention, and spend levels from some of our largest customers. Those expectations did not materialize and headwinds in these metrics in the first quarter and early in the second quarter shifted our expectations, so we have acted accordingly in announcing personnel changes today that put our Sales team back on sound economic footing. As part of today's changes, Eric Gilpin, our chief sales officer and current GM, Enterprise, will be stepping down. Eric has contributed so much in building our business and team to this point, and is leaving a strong legacy. He will stay on in an advisory role through the end of the second quarter. We will be immediately launching a search for a general manager for our Enterprise business unit.

We also spent time in the first quarter analyzing our data and testing to identify key insights about where our product and our sales reps are performing best. We are using those insights to refine our sales strategy, focus on the most productive areas of opportunity in this environment, and drive stronger results with the leaner team we will have, bringing our productivity back in line with our ROI targets.

To support our objectives as underscored in the three-part framework, we continue to focus on capital structure and allocation. In the first quarter, we repurchased, at a discount, over \$200 million principal amount of our outstanding convertible senior notes due in 2026.

Despite some of the short-term turbulence we face, we continue to operate the business in a nimble and proactive manner given our confidence that our massive long-term opportunities continue to be intact. As our financial results demonstrate, we continue to grow, albeit at a more moderate rate. Our established strategy and investments are sound, and we will continue to be prudent and disciplined with our spend in the here and now, taking actions aimed at delivering profitability as we progressively unlock durable growth and position the business to capitalize on eventual recovery in the macroeconomic environment. Throughout 2023, we are focused on the things we can control: innovating, evangelizing, and scaling a work marketplace that delivers cost-effective, unparalleled workforce solutions and an exceptionally deep and diverse pool of skilled global talent to meet our customers' work needs.

### Q1'23 Business Highlights



## Innovating the Work Marketplace

In 2023, we are continuing to innovate the work marketplace and execute against our product strategy of:

1) making it easy for clients and talent to get started on the Upwork platform; 2) ensuring they have a delightful experience when completing their first job; and 3) establishing Upwork as the place clients and talent come back to again and again for work. Just like in 2022, these three guiding principles work together to create a flywheel that enhances our industry-leading two-sided marketplace and drives our customers' success as well as our own, making Upwork the go-to platform for clients and talent to get work—both simple and complex projects—done together.

#### Solution for Full-Time Hiring

Our innovation efforts in the first quarter of 2023 were led by the <u>announcement</u> and adoption of our solution for full-time hiring. While this is still a new solution for our customers, we are seeing engagement and are thrilled about the potential it can deliver. With our portfolio of products fully built out, we are focusing on driving further adoption.

#### Lower Flat Fee Structure

Late in the quarter, we communicated our newly simplified, competitive flat fee structure for talent. Beginning today, May 3, we are retiring our tiered service fee structure and moving to a flat 10% fee for all relationships. This change took effect today on new contracts and existing contracts with a 20% fee. Talent who currently have a 5% fee on contracts will be able to keep that rate on those existing contracts through the end of 2023. As a result, all future talent and most of our newer existing talent will see a reduced fee, enabling them to set more competitive rates and increase their chances of winning contracts. Our expectation is that reducing the talent service fee associated with the majority of work on our marketplace and dramatically lowering the fee on all new relationships will lead to clients seeing more competitive overall prices across the platform-whether for hourly, fixed-price, or Project Catalog work—unlocking more client demand and increasing the likelihood of jobs getting filled and work getting done.

#### Career Innovator: Marcus Grimm

"I was let go from my job in July 2020, when the agency I was working for downsized during the early months of the pandemic. It was the first time that I had ever lost a job. Our youngest was going into his last year of college—one of our last years of super big expenses. I was a middle-aged person, mid-career. I wasn't sure what I was going to do," said Marcus Grimm, marketing automation & strategy expert.

A friend recommended that Grimm establish a profile on Upwork. It took a few weeks, but he quickly started building relationships on the platform and soon had enough work that he no longer had to apply for jobs—they started coming to him.

"After I'd done a few jobs, I told my wife that I didn't think I needed to search for traditional jobs anymore. I felt that freelancing was a better lifestyle. Fast-forward to today, and the crazy thing is that this year I will earn much more than I've ever made in my life in a year. The stability has given us the ability to purchase a second home, where we can spend as much time as we want. I love the life freelancing has afforded us. I haven't lost one minute of sleep since I lost my job because there are just so many opportunities for me on Upwork. I just have to make sure I don't fill my calendar with too much work!"



Lower talent fees contribute to a virtuous cycle that encourages clients to bring more jobs to Upwork, resulting in more opportunities for talent. Additionally, we paired this pricing update with a new once-per-contract client contract initiation fee of up to \$4.95 on our Talent Marketplace and Project Catalog, assessed when a client makes their first payment to talent.

We believe these changes further cement Upwork's position as the category leader in our space. Past testing has indicated that while a change like this will result in some churn in the near term as customers adjust to changes, we expect most of it to occur in early 2024 when remaining 5% contracts are migrated to the new pricing. We also expect these adjustments to be mostly offset by increased client demand driven by lower costs as well as prolonged take rate expansion, primarily derived from the elimination of our 5% rate tier. Increased revenue from these pricing changes was factored into our original full-year 2023 guidance given last quarter and our updated full-year 2023 guidance outlined today.

#### Career Innovator: Harold Rey Ladaran

"I originally turned to Upwork to help put myself through college," said Harold Rey Ladaran, a customer support professional and founder of SPLACE, a Top Rated Plus, omnichannel BPO company. "I didn't realize at the time that the platform would change the entire trajectory of my career and life."

Based in Davao City, Philippines, Ladaran accepted an opportunity with a local company after he graduated. But he quickly realized that his earning potential would be limited if he restricted himself to opportunities within his local area. He started ramping up his bids on Upwork to see if he could find enough work to leave his full-time job. "I started getting larger and more complex jobs and building long-term relationships with some of my clients. Within about a year, one of my customers in Australia approached me to see if I could take on a bigger role, and that's when I decided to build a team."

"In a matter of about four years, I've built a team of local customer support professionals, and we have grown to a headcount of 250. The vast majority of our work comes through Upwork. Through the platform, we have access to clients and opportunities that we simply just wouldn't have otherwise in our geographic region," Ladaran said.

"Since I've grown my company into an agency, I'm now doing something that is not just helping myself but is helping my local community. People tell me that they've never had this kind of economic stability before and have a lifestyle they love because of their work with my agency. I am so humbled by it and am deeply grateful for the opportunities Upwork offers all of us."



## Evangelizing the Work Marketplace

Our "This Is How We Work Now" brand campaign, launched in September 2022, continued to perform well in the first quarter of 2023, delivering unaided awareness growth of 37% quarter-over-quarter with business decision-makers among the large business segment (1,000 employees or more, which continue to fit our ideal customer profile), despite lower quarter-over-quarter brand working media spend of \$14.2 million. We also saw top-of-mind awareness, which is a measurement of being the first brand mentioned in a category, grow over 70% within this large business segment quarter-over-quarter. Since the launch of the campaign, we have achieved 45% growth in unaided awareness among business decision-makers overall, with unaided awareness rising more than 200% among business decision-makers at large companies. Our brand campaign was recently recognized eight times in the 2023 Clio Awards—a prestigious international program that recognizes innovation and creative excellence in advertising, design, and communication-garnering one gold, four silvers, two bronzes, and one shortlist. Our brand and creative work was also nominated for The Webby Awards and has been shortlisted in 14 categories by The One Show, an annual global awards program for advertising, design, and digital marketing.

However, with the current macroeconomic environment, we do not have enough visibility into exactly when we will see brand awareness translate to client conversion. As such, we are pausing our brand media investment indefinitely and reducing our brand working media spend by more than \$22 million in the second half of 2023, representing a reduction of 94% versus the prior plan for the second half of 2023.

We continue to leverage performance marketing as a growth lever to bring new customers into the business. We made strides in our performance marketing program in the first quarter, which resulted in material year-over-year gains to top-of-funnel efficiency, and we will continue to focus our marketing efforts and investments on efficient growth in the quarters ahead.

#### Career Innovator: Ezra Williams

"A few years ago, I found myself juggling life as a mom and as a student pursuing a Master's degree in computer science at Georgia State University, and I needed both part-time income and work-life balance. I turned to Upwork," said software programmer Ezra Williams.

"In addition to my background in software engineering, I have extensive experience teaching and tutoring computer programming. I was so excited when a leading online tech training institute offered me my first job on Upwork: an opportunity to serve as a computer programming Java instructor and help them enhance their remote instruction team. The job was a perfect fit for my skill set," Williams said.

Just when Williams was finished with school and ready to take on more hours, through Upwork's solution for full-time hiring, the organization offered Williams the chance to convert to a full-time employee. Full-time hiring on Upwork allows professionals and businesses of all sizes to find each other, trial working together, and decide if they want to progress to a full-time relationship.

"I love the inclusivity of the client and am so grateful for the opportunity," Williams said.



#### Scaling the Work Marketplace

Since our last earnings, we saw greater-than-expected headwinds in our Enterprise business as prospects and customers further reduced budgets and deferred hiring plans and decisions. In turn, instead of the step up we expected this quarter in closing new Enterprise logos, we landed 25 new Enterprise Clients, and Enterprise Revenue grew 6% year-over-year to \$11.4 million. While companies like American Greetings, Axon, Docebo, McKesson, TE Connectivity, and Transformco turned to Upwork to help them manage their workforce strategies through the current macroeconomic environment, we saw evidence that factors like tech sector layoffs, continued corporate belt-tightening, and more widespread hiring freezes are weighing on both the pace at which we are able to bring on new Enterprise Clients, as well as on the pace at which our existing Enterprise Clients maintained or expanded their spend with us. This quarter, more than in the past, we observed that our top client industry-technology-saw more pronounced softness in new deal close rates and spend per customer.

Despite these challenges, many of our long-standing customers continued their usage of Upwork, even in the face of new budgetary realities. The number of clients spending \$1 million or more in the trailing 12 months increased 30% year-over-year in the first quarter, which showcases continued programmatic usage of Upwork among our existing Enterprise Clients and validates the optimism we have about the long-term Enterprise opportunity.

With the personnel changes we announced today, we have right-sized our Enterprise team for our current customer portfolio and performance metrics, and are also refining our sales strategy to focus on the most productive areas of opportunity in this macroeconomic environment:

- We are focusing on higher-conversion opportunities, such as the ample inbound and Marketplace upsell opportunities in front of us, which will enable us to do less outbound cold-calling with our leaner team.
- We are narrowing our focus to the top customer industries where we see client spend at our target economics, and removing other industries where we see client spend at lower levels from our Land funnel.
- We are resegmenting our playbooks to empower sales reps to focus differently, depending on attributes of the companies they are serving.

#### Workplace Innovator: Grammarly

Grammarly's mission is to improve lives by improving communication.

"As we look to empower businesses with effective communication, maintaining a network of dozens of expert freelancers helps us expand our opportunities to support our customers while bringing in diverse perspectives to enhance our efforts," said Rohit Jonnalagadda, head of operations of Grammarly's Expert Writing Service.

In addition to engaging and managing freelancers on the platform through Upwork's marketplace, Grammarly uses Upwork's new Any Hire service. "Any Hire gives our teams the option to bring in a freelancer from beyond Upwork to work with us on a project or contract. This allows us to work with talent we trust who we found outside of the Upwork platform and also provides freelancers with benefits like payment protection," Jonnalagadda said.

Across functions like Grammarly's Expert Writing Service, language research, and marketing, talent on Upwork complement Grammarly's existing team by bringing particular skill sets, experience, and outside perspectives to help drive even greater efficiency and innovation. "Upwork allows us to centrally work with and scale our network of



In last quarter's shareholder letter, we outlined three phases of customer behavior we have seen through past periods of macroeconomic uncertainty, with the first phase marked by cost-cutting and freezing hiring budgets. This continues to be the phase where we observe many companies today, in particular larger businesses, many of which use, or are eligible for, our Enterprise Suite. In the second phase, they get more comfortable with how their businesses are stabilizing and turn to Upwork for the value and cost advantage we offer. In the third phase, as the economy recovers, they lean further into Upwork to take advantage of the speed and flexibility we deliver as their hiring solution of choice. Despite turbulence in customers' near-term behavior, this has not changed our view of the promising Enterprise opportunity, and we remain committed to, and optimistic about, its long-term growth trajectory.

#### Workplace Innovator: Teambuilding.com

Teambuilding.com's bread and butter used to be in-person museum tours. But when the pandemic hit, they needed to quickly pivot to expand upon one of their smaller brand offerings—virtual team building events.

"A critical step in this enormous transformation for our organization was immediately changing our online presence to reflect these new product offerings and this new brand positioning," said Angela Robinson, a marketing lead at Teambuilding.com. By hiring a team of content developers on Upwork, they were able to increase their website traffic from 600,000 monthly visitors to 2 million monthly visitors.

"Today, Teambuilding.com is #15 on Inc 5000's list of America's Fastest Growing Companies—in no small part due to the team we have built on Upwork," Robinson said.

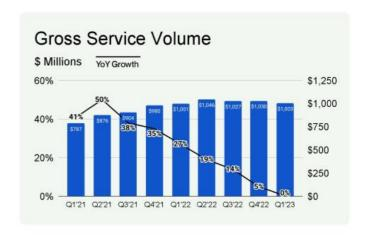


### Q1'23 Financial Results



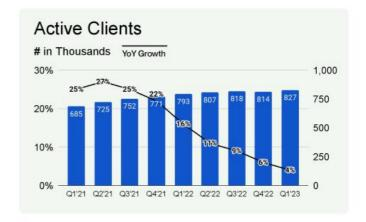
#### Gross Services Volume (GSV)

GSV in the first quarter of 2023 was flat year-over-year at \$1.0 billion. GSV represents the total amount that clients spend on both our marketplace offerings and our managed services offering as well as additional fees we charge to customers for other services. GSV was down approximately 3% quarter-over-quarter, which was primarily driven by continued impacts from the macroeconomic environment.



#### **Active Clients**

Active Clients, defined as those clients that had spend activity during the 12 months preceding the date of measurement, increased 4% year-over-year as of March 31, 2023. We ended the first quarter with approximately 827,000 Active Clients, which was up nearly 2% quarter-over-quarter.



#### **GSV** per Active Client

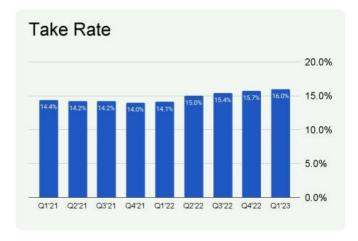
GSV per Active Client increased 5% year-over-year to \$4,967 as of March 31, 2023, as we saw higher average spend growth from retained clients offset by weaker growth in spend from more newly acquired clients.

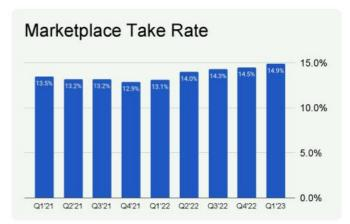


#### Take Rate

Our overall take rate in the first quarter of 2023 was 16.0%, up from 15.7% in the previous quarter and from 14.1% in the first quarter of 2022.

Marketplace take rate for the first quarter of 2023 was 14.9%, up from 14.5% in the previous quarter and from 13.1% in the first quarter of 2022. Marketplace take rate measures the correlation between marketplace revenue and marketplace GSV and is calculated by dividing marketplace revenue by marketplace GSV. The increase was primarily a result of client fee changes related to the transition to our Client Marketplace Plan in the second quarter of 2022 in addition to increasing revenue contribution from Connects.

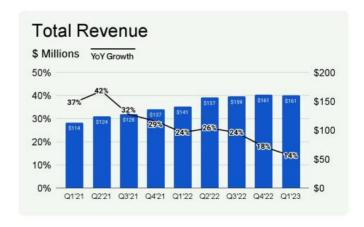


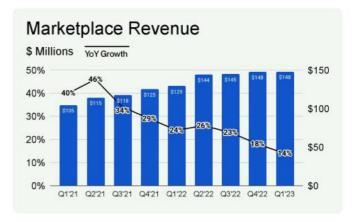


#### Revenue

Revenue grew 14% year-over-year to \$160.9 million in the first quarter of 2023. Marketplace revenue for the first quarter of 2023 was \$148.1 million, reflecting a year-over-year increase of 14%. Managed services revenue grew 7% year-over-year to \$12.8 million for the first quarter of 2023.

In the first quarter of 2023, total revenue growth was primarily a result of client fee changes related to the transition to our Client Marketplace Plan in the second quarter of 2022, partially offset by the softening macroeconomic conditions that negatively impacted GSV, client acquisition, and retention.

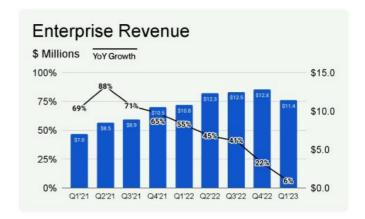






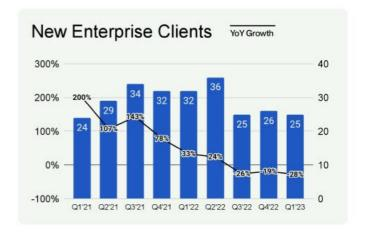
#### Enterprise Revenue

Enterprise Revenue grew 6% year-over-year to \$11.4 million in the first quarter of 2023. We define Enterprise Revenue as revenue from our Upwork Enterprise offering, including all related client fees, subscriptions, and talent service fees. Enterprise Revenue growth continued to slow in the first quarter as impacts from the macroeconomic environment persisted.



#### New Enterprise Clients

We signed 25 new Enterprise Clients in the first quarter of 2023, a decrease of (28)% year-over-year. We define an Enterprise Client as a client that has entered into a contract for its use of our Upwork Enterprise Suite offering. The continued weakness in new Enterprise Client acquisition was driven primarily by elongated sales cycle length due to persistent macroeconomic headwinds.

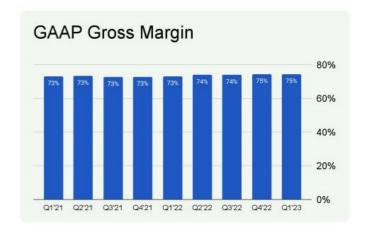


#### Gross Profit and Margin

GAAP gross profit was \$120.4 million for the first quarter of 2023, or 75% of revenue, compared with 73% of revenue in the prior year period. Non-GAAP gross profit was \$120.9 million, or 75% of revenue, in the first quarter of 2023, compared with 73% in the first quarter of 2022.

#### **OPEX**

GAAP operating expenses for the first quarter of 2023 were \$145.5 million, representing 90% of revenue, compared to 90% in the prior year period, with R&D expense increasing from 27% to 28%, sales and marketing expense decreasing from 41% to 40%, G&A expense decreasing from 21% to 18%, and provision for transaction losses increasing from 2% to 4% of total revenue in the first quarter of 2023. Non-GAAP operating expenses for the first quarter of 2023 were \$125.8 million, representing 78% of revenue, as compared to 75% in the prior year period, with non-GAAP R&D expense increasing from 21% to 23%, non-GAAP sales and marketing expense decreasing from 39% to 38%, non-GAAP G&A expense remaining flat at 13%, and provision for transaction losses increasing from 2% to 4% of total revenue in the first quarter of 2023. Provision for transaction losses increased due to fraud protection fees paid to a third-party vendor and increased bad debt losses, instances of fraud, and chargeback losses. Sequentially, provision for transaction losses was essentially flat.



#### Net Income (Loss)

GAAP net income was \$17.2 million in the first quarter of 2023 compared to GAAP net loss of \$(24.7) million in the first quarter of 2022. GAAP net income per basic share was \$0.13 in the first quarter of 2023 as compared to GAAP net loss per basic share of \$(0.19) in the first quarter of 2022. GAAP net loss per diluted share was \$(0.15) in the first quarter of 2023 as compared to GAAP net loss per diluted share of \$(0.19) in the first quarter of 2022. The difference between GAAP net income per basic share and GAAP net loss per diluted share was driven by certain adjustments to our net income to reverse current period entries primarily for a gain on extinguishment related to the over \$200 million principal amount of our outstanding convertible senior notes due in 2026 (the Notes) that we repurchased during the quarter.

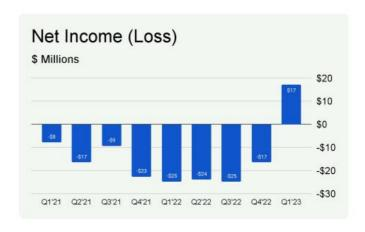
Non-GAAP net loss was \$(0.7) million in the first quarter of 2023 compared to non-GAAP net loss of \$(3.5) million in the first quarter of 2022. Our non-GAAP net loss per basic share was \$(0.01) in the first quarter of 2023 as compared to non-GAAP net loss per basic share of \$(0.03) in the first quarter of 2022.

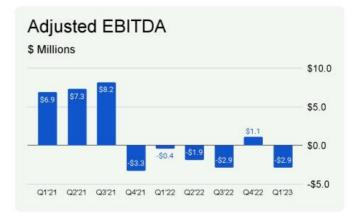
#### Adjusted EBITDA

Adjusted EBITDA loss was \$(2.9) million in the first quarter of 2023, compared to \$(0.4) million in the first quarter of 2022. We define adjusted EBITDA as net income (loss) adjusted for: stock-based compensation expense; depreciation and amortization; interest expense; other (income) expense, net; income tax (benefit) provision; and if applicable, other non-cash transactions. Additionally, in response to the war in Ukraine, during the year ended December 31, 2022, we incurred certain incremental expenses associated with our humanitarian response efforts. These expenses are not representative of our ongoing operations, and, as a result, we excluded these costs from adjusted EBITDA for the year ended December 31, 2022.

#### Cash Flow and Balance Sheet

Cash, cash equivalents, and marketable securities were approximately \$509.6 million at the end of the first quarter of 2023. This was a decrease of \$177.0 million from the end of the fourth quarter of 2022, primarily driven by the \$170.8 million paid to repurchase \$214.0 million aggregate principal amount of the Notes during the first quarter of 2023. As of March 31, 2023, approximately \$361.0 million principal amount of the Notes remain outstanding.





#### Guidance

Based on the current macroeconomic environment and related trends in our business, we are guiding second-quarter 2023 revenue to be between \$161 million and \$164 million, which is a 4% year-over-year increase at the midpoint, and reducing our full-year 2023 revenue guidance to between \$655 million and \$670 million, which is 7% year-over-year growth at the midpoint.

Guidance for second-quarter 2023 adjusted EBITDA includes approximately \$4 million of non-recurring severance-related costs. We expect second-quarter adjusted EBITDA to be between \$0 million and \$2 million, which represents an adjusted EBITDA margin of 0% to 1%. Excluding these non-recurring severance costs, second-quarter adjusted EBITDA margin would have been expected to be 3% to 4%. Driven by the cost-saving actions we announced today, we are increasing full-year 2023 adjusted EBITDA guidance to between \$36 million and \$40 million, as we remain committed to delivering higher adjusted EBITDA in 2023. As a reminder, the cost-saving actions announced today are expected to drive over \$80 million of annualized net cost savings, and deliver approximately \$40 million of net cost savings in 2023. With these actions, we now expect fourth-quarter 2023 adjusted EBITDA margin to be approximately 15%. We define adjusted EBITDA margin as adjusted EBITDA divided by revenue.

We expect second-quarter 2023 non-GAAP diluted EPS to be between \$0.00 and \$0.02 and diluted weighted-average shares outstanding in the range of 135 million to 137 million. For full-year 2023, we now expect non-GAAP diluted EPS to be between \$0.24 and \$0.28 and diluted weighted-average shares outstanding in the range of 140 million to 144 million. We now expect stock-based compensation expense to average approximately \$20 million per quarter for 2023.

We have not reconciled our adjusted EBITDA guidance to GAAP net income (loss), adjusted EBITDA margin guidance to GAAP net income (loss) margin, or non-GAAP diluted EPS to GAAP diluted EPS because certain items that impact GAAP net income (loss), GAAP net income (loss) margin, and GAAP diluted EPS are uncertain or out of our control and cannot be reasonably predicted. In particular, stock-based compensation expense is impacted by the future fair market value of our common stock and other factors, all of which are difficult to predict, subject to frequent change, or not within our control. The actual amount of these expenses during 2023 will have a significant impact on our future GAAP financial results. Accordingly, a reconciliation of adjusted EBITDA to GAAP net income (loss), adjusted EBITDA margin to GAAP net income (loss) margin, and non-GAAP diluted EPS to GAAP diluted EPS is not available without unreasonable effort.

	Q2 2023 Guidance	FY 2023 Guidance
Revenue	\$161 million - \$164 million	\$655 million - \$670 million
Adjusted EBITDA	\$0.0 million - \$2.0 million	\$36.0 million - \$40.0 million
Diluted weighted-average shares outstanding	135.0 million - 137.0 million	140.0 million - 144.0 million
Non-GAAP diluted EPS	\$0.00 - \$0.02	\$0.24 - \$0.28

### Q1 2023 Conference Call and Webcast

Upwork will host a conference call today, May 3, 2023, at 2 p.m. Pacific Time/5 p.m. Eastern Time to discuss the company's first-quarter 2023 financial results. An audio webcast archive will be available following the live event for approximately one year at investors.upwork.com.

We use our Investor Relations website (investors.upwork.com), our blog (upwork.com/blog), our Twitter handle (twitter.com/Upwork), and Hayden Brown's Twitter handle (twitter.com/hydnbrwn) and LinkedIn profile (linkedin.com/in/haydenIbrown) as means of disseminating or providing notification of, among other things, news or announcements regarding our business or financial performance, investor events, press releases, and earnings releases and as means of disclosing material nonpublic information and for complying with our disclosure obligations under Regulation FD.

The content of our websites and information that we may post on or provide to online and social media channels, including those mentioned above, and information that can be accessed through our websites or these online and social media channels are not incorporated by reference into this shareholder letter or in any report or document we file with the SEC, and any references to our websites or these online and social media channels are intended to be inactive textual references only.

Thank you,

Hayden Brown President & CEO

Hayden Brown

Erica Gessert

anis Just

Chief Financial Officer

## UPWORK INC. CONDENSED CONSOLIDATED STATEMENTS OF OPERATIONS

(In thousands, except for per share data) (Unaudited)

Three Months Ended

	March 31,			
		2023		2022
Revenue		-		
Marketplace	\$	148,088	\$	129,425
Managed services		12,770		11,912
Total revenue		160,858		141,337
Cost of revenue		40,427		37,916
Gross profit		120,431		103,421
Operating expenses				
Research and development		44,481		38,161
Sales and marketing		65,000		57,642
General and administrative		29,287		29,141
Provision for transaction losses		6,701		2,129
Total operating expenses	¥2	145,469	40	127,073
Loss from operations		(25,038)		(23,652)
Interest expense		1,101		1,125
Other income, net		(44,101)		(68)
Income (loss) before income taxes	*	17,962	39	(24,709)
Income tax provision		(795)		(29)
Net income (loss)	\$	17,167	\$	(24,738)
Net income (loss) per share:				
Basic	\$	0.13	\$	(0.19)
Diluted	\$	(0.15)	\$	(0.19)
Weighted-average shares used to compute net income (loss) per share				
Basic		132,836		129,359
Diluted		135,966		129,359

## UPWORK INC. CONDENSED CONSOLIDATED BALANCE SHEETS

#### (In thousands) (Unaudited)

	Mar	March 31, 2023		December 31, 2022	
ASSETS					
Current assets					
Cash and cash equivalents	\$	101,985	\$	129,384	
Marketable securities		407,643		557,230	
Funds held in escrow, including funds in transit		179,420		161,457	
Trade and client receivables, net		59,291		64,888	
Prepaid expenses and other current assets		19,481		17,947	
Total current assets	***	767,820		930,906	
Property and equipment, net		23,104		22,063	
Goodwill		118,219		118,219	
Operating lease asset		6,803		7,600	
Other assets, noncurrent		2,120		1,454	
Total assets	\$	918,066	\$	1,080,245	
LIABILITIES AND STOCKHOLDERS' EQUITY					
Current liabilities					
Accounts payable	\$	4,248	\$	7,549	
Escrow funds payable		179,420		161,457	
Accrued expenses and other current liabilities		47,595		53,61	
Deferred revenue		25,557		25,07	
Total current liabilities	<del></del>	256,820		247,692	
Debt, noncurrent		354,705		564,26	
Operating lease liability, noncurrent		9,713		11,177	
Other liabilities, noncurrent		7,872		8,236	
Total liabilities		629,110		831,366	
Stockholders' equity					
Common stock		13		13	
Additional paid-in capital		613,887		592,900	
Accumulated other comprehensive loss		(1,162)		(3,085	
Accumulated deficit		(323,782)		(340,949	
Total stockholders' equity		288,956		248,879	
Total liabilities and stockholders' equity	\$	918,066	\$	1,080,245	

## UPWORK INC. CONDENSED CONSOLIDATED STATEMENTS OF CASH FLOWS

(In thousands) (Unaudited)

Three Months Ended March 31. 2023 2022 CASH FLOWS FROM OPERATING ACTIVITIES: Net income (loss) \$ 17,167 \$ (24,738)Adjustments to reconcile net income (loss) to net cash used in operating activities: 3,712 1,919 Provision for transaction losses Depreciation 2,024 2,009 Amortization of debt issuance costs 740 716 Amortization of premium (accretion of discount) of purchases of marketable securities, net (3,487)537 751 800 Amortization of operating lease asset Tides Foundation common stock warrant expense 188 188 Stock-based compensation expense 19,900 16,735 Gain on early extinguishment of debt (38,945)Changes in operating assets and liabilities: Trade and client receivables 1,990 2,990 Prepaid expenses and other assets (1,360)(1,394)Operating lease liability (1,419)(1,292)Accounts payable (3,380)1,150 Accrued expenses and other liabilities (6,855)(12,734)Deferred revenue 248 1,663 Net cash used in operating activities (8,701)(11,476)CASH FLOWS FROM INVESTING ACTIVITIES: Purchases of marketable securities (156, 128)(160, 251)Proceeds from maturities of marketable securities 167,416 106,634 Proceeds from sale of marketable securities 143,709 Purchases of property and equipment (158)(193)Internal-use software and platform development costs (1,233)(2,703)Net cash provided by (used in) investing activities 152,136 (55,043)CASH FLOWS FROM FINANCING ACTIVITIES: Changes in escrow funds payable Proceeds from exercises of stock options 17,963 35,566 488 Proceeds from employee stock purchase plan 758 Net cash paid for early extinguishment of debt (170,752)Net cash provided by (used in) financing activities (152,031)36,054 NET CHANGE IN CASH, CASH EQUIVALENTS, AND RESTRICTED CASH (8,596)(30,465)352,058 Cash, cash equivalents, and restricted cash-beginning of period 295,231 \$ Cash, cash equivalents, and restricted cash-end of period \$ 286,635 321,593 The following table reconciles cash, cash equivalents, and restricted cash as reported in the condensed consolidated balance sheets to the total of the same amounts shown in the condensed consolidated statements of cash flows as of the following (in thousands):

	Mar	ch 31, 2023	December 31, 2022	
Cash and cash equivalents	\$	101,985	\$	129,384
Restricted cash		5,230		4,390
Funds held in escrow, including funds in transit		179,420	99	161,457
Total cash, cash equivalents, and restricted cash as shown in the condensed consolidated statement of cash flows	\$	286,635	\$	295,231

### UPWORK INC. COST OF REVENUE AND GROSS MARGIN

(In thousands, except percentages) (Unaudited)

Three Months Ended March 31, 2023 2022 Change Cost of revenue 40,427 37,916 \$ 2,511 7% Components of cost of revenue: Cost of talent services to 9,533 8,959 574 6% deliver managed services Other components of cost of revenue 30,894 28,957 1,937 7%

75%

73%

Total gross margin

# UPWORK INC. RECONCILIATION OF GAAP TO NON-GAAP RESULTS (In thousands, except for percentages and share data) (Unaudited)

Three Months Ended March 31.

		March 31,		
		2023		2022
Net Income (loss)	\$	17,167	\$	(24,738)
Add back (deduct):				
Stock-based compensation expense		19,900		16,735
Depreciation and amortization		2,024		2,009
Interest expense		1,101		1,125
Other income, net (1)		(44,101)		(68)
Income tax provision		795		29
Tides Foundation common stock warrant expense		188		188
Humanitarian response efforts		_		4,287
Adjusted EBITDA	\$	(2,926)	\$	(433)
(1) During the three months ended March 31, 2023, we recognized a gain on the early exwhich is included in other income, net.	tinguishment of deb	ot of \$38.9 millio	n,	
Cost of revenue, GAAP	\$	40,427	\$	37,916
Stock-based compensation expense		(420)		(239)
Humanitarian response efforts		_		(89)
Cost of revenue, Non-GAAP		40,007		37,588
As a percentage of total revenue, GAAP		25%		27%
As a percentage of total revenue, Non-GAAP		25%		27%
Gross profit, GAAP	\$	120,431	\$	103,421
Stock-based compensation expense		420		239
Humanitarian response efforts		-		89
Gross profit, Non-GAAP		120,851		103,749
Gross margin, GAAP		75%		73%
Gross margin, Non-GAAP		75%		73%
Research and development, GAAP	\$	44,481	\$	38,161
Stock-based compensation expense		(7,629)		(5,615)
Humanitarian response efforts		_		(2,653)
Research and development, Non-GAAP		36,852		29,893
As a percentage of total revenue, GAAP	· · · · · · · · · · · · · · · · · · ·	28%	- 2	27%
As a percentage of total revenue, Non-GAAP		23%		21%
Sales and marketing, GAAP	\$	65,000	\$	57,642
Stock-based compensation expense		(3,568)		(2,265)
Humanitarian response efforts		-		(260)
Sales and marketing, Non-GAAP		61,432	- 0 <u>-</u>	55,117
As a percentage of total revenue, GAAP	-	40%		41%
As a percentage of total revenue, Non-GAAP		38%		39%

General and administrative, GAAP	\$	29,287	\$	29,141
Stock-based compensation expense		(8,283)		(8,616)
Tides Foundation common stock warrant expense		(188)		(188)
Humanitarian response efforts		1 <del>-</del>		(1,285)
General and administrative, Non-GAAP		20,816		19,052
As a percentage of total revenue, GAAP		18%		21%
As a percentage of total revenue, Non-GAAP		13%		13%
Total operating expenses, GAAP	\$	145,469	\$	127,073
Stock-based compensation expense		(19,480)		(16,496)
Tides Foundation common stock warrant expense		(188)		(188)
Humanitarian response efforts		1_1		(4,198)
Total operating expenses, Non-GAAP		125,801		106,191
As a percentage of total revenue, GAAP		90%		90%
As a percentage of total revenue, Non-GAAP		78%		75%
Loss from operations, GAAP	\$	(25,038)	\$	(23,652)
Stock-based compensation expense		19,900		16,735
Tides Foundation common stock warrant expense		188		188
Humanitarian response efforts		-		4,287
Loss from operations, Non-GAAP		(4,950)		(2,442)
Net income (loss), GAAP	\$	17,167	\$	(24,738)
Stock-based compensation expense		19,900		16,735
Tides Foundation common stock warrant expense		188		188
Humanitarian response efforts		_		4,287
Gain on early extinguishment of debt		(38,945)		_
Tax effect of non-GAAP adjustments		956		
Net loss, Non-GAAP		(734)	- 0 - 0	(3,528)
Weighted-average shares outstanding used in computing earnings (loss) per share, GAAP				
Basic (in millions)		132.8		129.4
Diluted (in millions)		136.0		129.4
Basic net income (loss) per share, GAAP	\$	0.13	\$	(0.19)
Diluted net loss per share, GAAP	\$	(0.15)	\$	(0.19)
Weighted-average shares outstanding used in computing loss per share, Non-GAAP				
Basic (in millions)		132.8		129.4
Diluted (in millions)	•	132.8	Φ.	129.4
Basic net loss per share, Non-GAAP	\$	(0.01)	\$	(0.03)
Diluted net loss per share, Non-GAAP	\$	(0.01)	\$	(0.03)

## About Upwork



Upwork is the world's largest work marketplace that connects businesses with independent talent from across the globe, as measured by GSV. We serve everyone from one-person startups to large, Fortune 100 enterprises with a powerful, trust-driven platform that enables companies and talent to work together in new ways that unlock their potential. Our talent community earned over \$3.8 billion on Upwork in 2022 across more than 10,000 skills in categories including website & app development, creative & design, customer support, finance & accounting, consulting, and operations. Learn more at <a href="mailto:upwork.com">upwork.com</a> and join us on <a href="mailto:LinkedIn">LinkedIn</a>, <a href="mailto:Twitter">Twitter</a>, <a href="mailto:Facebook">Facebook</a>, <a href="mailto:Instagram">Instagram</a>, and <a href="mailto:TikTok">TikTok</a>.

#### Contact:

Evan Barbosa Investor Relations investor@upwork.com

#### Safe Harbor Statement

This shareholder letter includes forward-looking statements. Forward-looking statements include all statements other than statements of historical fact, including any statements regarding our future operating results and financial position, including expected financial results for the second quarter and full year 2023, information or predictions concerning the future of our business or strategy, anticipated events and trends, including cost savings, potential growth opportunities, competitive position, technological and market trends, including artificial intelligence, industry environment, potential market opportunities, the economy, potential impacts as the COVID-19 pandemic subsides, and other future conditions.

Forward-looking statements are based upon various estimates and assumptions, as well as information known to Upwork as of the date of this shareholder letter, and are subject to risks and uncertainties, including: the impact of challenging macroeconomic conditions on our business, including the impacts of any cost-saving measures that we implement as a result; our ability to attract and retain a community of talent and clients; our limited operating history under our current business strategy and pricing model; our focus on the long term and our investments in sustainable, profitable growth; our ability to develop and release new products and services, and develop and release successful enhancements, features, and modifications to our existing products and services; potential impacts as the COVID-19 pandemic subsides;

the impact of new and existing laws and regulations; our ability to generate revenue from our marketplace offerings and the effects of fluctuations in our level of client spend retention; our ability to develop, maintain, and enhance our brand and reputation cost-effectively; competition; challenges to contractor classification or employment status of talent on our work marketplace; the possibility that the market for talent and the services they offer will develop more slowly than we expect; user circumvention of our work marketplace; our ability to sell to large enterprise and clients with larger, longer-term independent talent needs; the success of our investments in our Enterprise sales organization and our related marketing efforts, and expectations for the ability for Enterprise sales to drive incremental revenue and GSV growth; changes in the amount and mix of services facilitated through our work marketplace from period to period; the success of our investments in brand marketing and the growth of our sales team; changes in our level of investment in sales and marketing, research and development, and general and administrative expenses, and our hiring plans for sales personnel; the market for information technology; the impact of increased use of artificial intelligence; future changes to our pricing model; payment and fraud risks, including our ability to reduce transaction losses; security breaches; privacy; litigation and related costs; changes in management; and other general market, political, economic, and business conditions.

#### Safe Harbor Statement Cont.

Actual results could differ materially from those predicted or implied, and reported results should not be considered as an indication of future performance. Additionally, these forward-looking statements, particularly our guidance, involve risks, uncertainties, and assumptions, including those over which we have no control. Significant variation from the assumptions underlying our forward-looking statements could cause our actual results to vary, and the impact could be significant. Accordingly, undue reliance should not be placed on the forward-looking statements in this shareholder letter.

Additional risks and uncertainties that could affect our financial results are included under the caption "Risk Factors" and "Management's Discussion and Analysis of Financial Condition and Results of Operations" in our Annual Report on Form 10-K for the year ended December 31, 2022, filed with the SEC on February 16, 2023, and our other SEC filings, which are available on the Investor Relations page of our website at investors.upwork.com and on the SEC website at www.sec.gov. Additional information will also be set forth in our Quarterly Report on Form 10-Q for the three months ended March 31, 2023, when filed. All forward-looking statements contained herein are based on information available to us as of the date hereof, and we do not assume any obligation to update these statements as a result of new information or future events.

#### Non-GAAP Financial Measures

To supplement our condensed consolidated financial statements, which are prepared in accordance with GAAP, we present non-GAAP cost of revenue (and as a percentage of revenue), non-GAAP gross profit, non-GAAP gross margin, non-GAAP operating expenses (total and each line item, and total and each non-GAAP operating expense item as a percentage of revenue), non-GAAP income (loss) from operations, non-GAAP net income (loss) (and on a per share basis), and adjusted EBITDA in this shareholder letter.

We use these non-GAAP financial measures in conjunction with financial measures prepared in accordance with GAAP for planning purposes, including in the preparation of our annual operating budget, as a measure of our core operating results and the effectiveness of our business strategy, and in evaluating our financial performance. These measures provide consistency and comparability with past financial performance, facilitate period-to-period comparisons of core operating results, and also facilitate comparisons with other peer companies, many of which use similar non-GAAP financial measures to supplement their GAAP results. In addition, adjusted EBITDA is widely used by investors and securities analysts to measure a company's operating performance. We exclude the following items from one or more of our non-GAAP financial measures: stock-based compensation expense (non-cash expense calculated by companies using a variety of valuation methodologies and subjective assumptions). depreciation and amortization (non-cash expense), interest expense, other (income) expense, net, income tax (benefit) provision, and, if applicable, other non-cash transactions.

Investors are cautioned that there are material limitations associated with the use of non-GAAP financial measures as an analytical tool, and these measures should not be considered in isolation or as a substitute for analysis of financial results as reported under GAAP. In particular, (1) stock-based compensation expense has recently been, and will continue to be for the foreseeable future, a significant recurring expense for our business and an important part of our compensation strategy, (2) although depreciation and amortization expense are non-cash charges, the assets subject to depreciation and amortization may have to be replaced in the future, and adjusted EBITDA does not reflect cash capital expenditure requirements for such replacements or for new capital expenditure requirements, and (3) adjusted EBITDA does not reflect: (a) changes in, or cash requirements for, our working capital needs; (b) interest expense, or the cash requirements necessary to service interest or principal payments on our debt, which reduces cash available to us; (c) tax payments that may represent

a reduction in cash available to us; (d) expense from our common stock warrant issued to the Tides Foundation, which is recurring and will be reflected in our financial results for the foreseeable future; or (e) certain incremental expenses associated with our humanitarian response efforts in response to the war in Ukraine, as these expenses are not representative of our ongoing operations. The non-GAAP measures we use may be different from non-GAAP financial measures used by other companies, limiting their usefulness for comparison purposes. We compensate for these limitations by providing specific information regarding the GAAP items excluded from these non-GAAP financial measures. Reconciliations of these non-GAAP measures to their most directly comparable GAAP financial measures have been provided in the financial statement tables included in this shareholder letter, and investors are encouraged to review the reconciliations and not rely on any single financial measure to evaluate our business.